



CRA Future Challenges Forum

The Washington Metropolitan Region Its Economic Outlook and Future Challenges

Stephen S. Fuller, Ph.D.

Dwight Schar Faculty Chair and University Professor
Director, Center for Regional Analysis
George Mason University

February 11, 2014





The Washington Economy: Impacts of the Recession and the Sequester





Recession Impacts

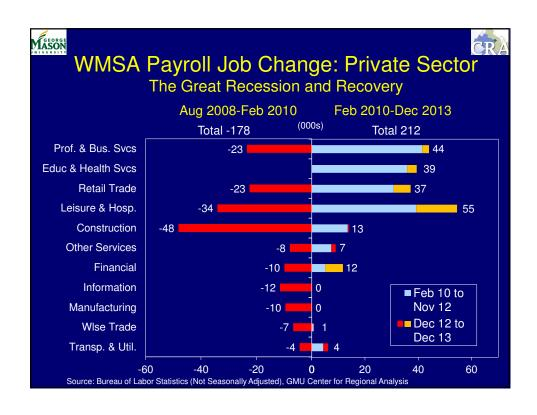


- GRP declined 0.8% in 2008
- The region's lost 178,100 jobs

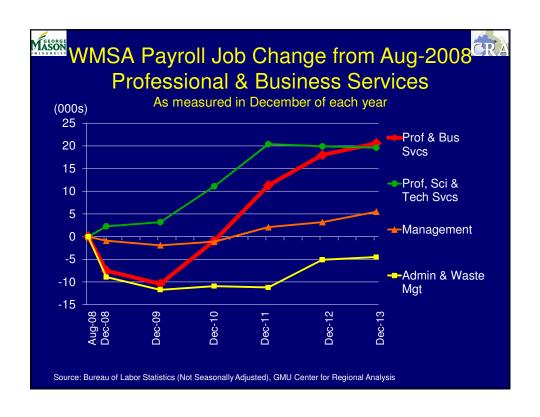
Sequester+ Impacts

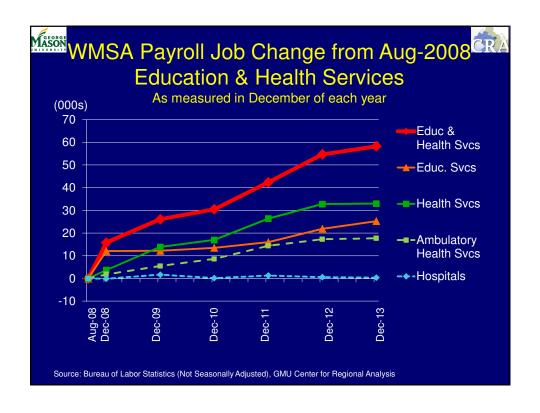
- Federal procurement \$s down by 14.5%
- There are 21,200 fewer federal jobs
- Federal payroll is down 4.8% or by \$2 billion

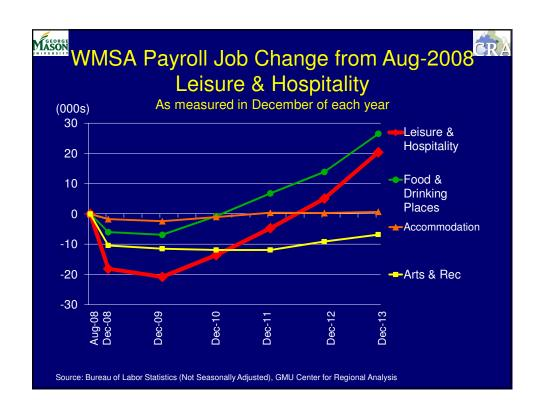


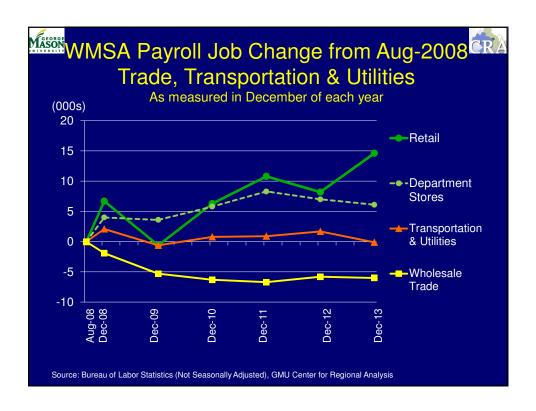


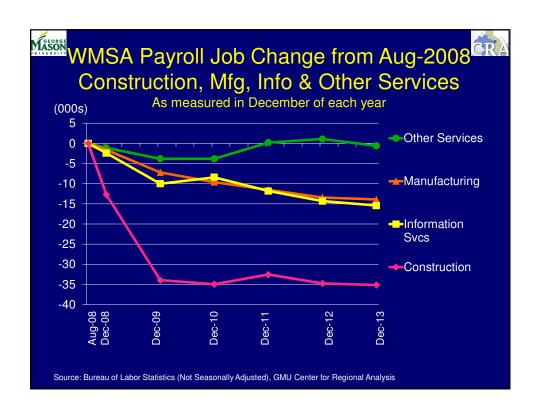


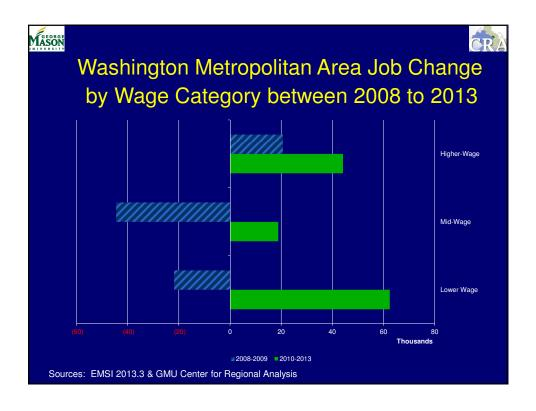




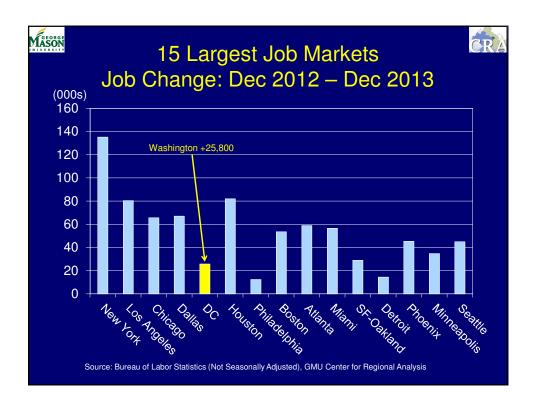


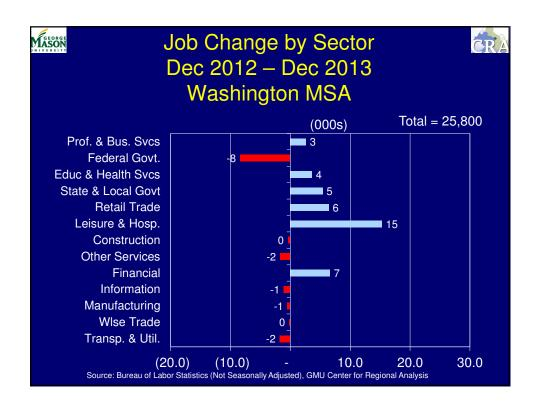


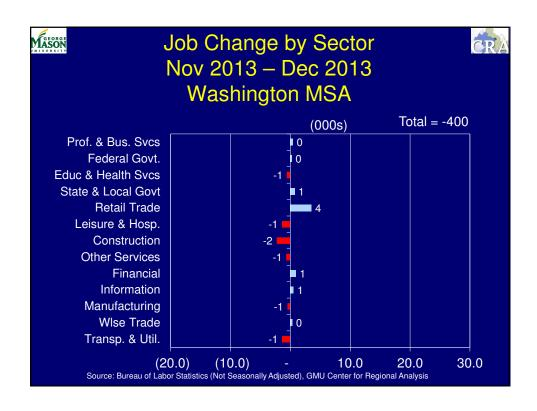


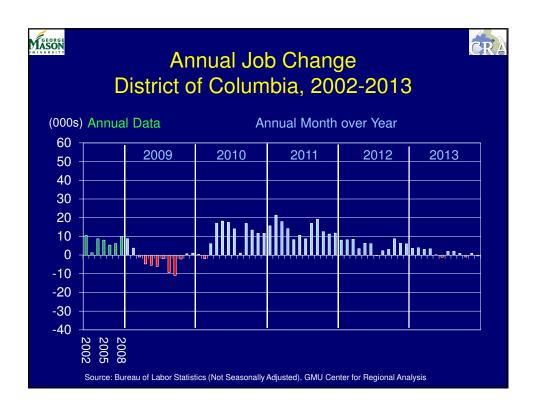


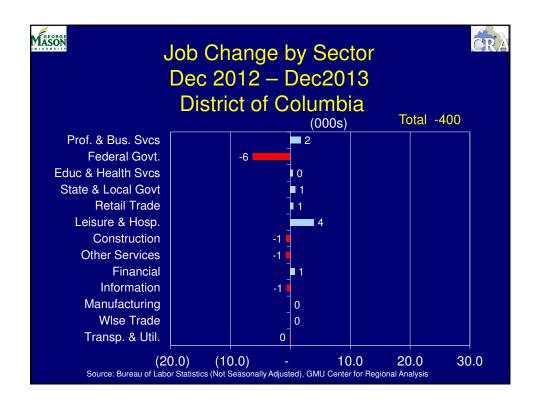


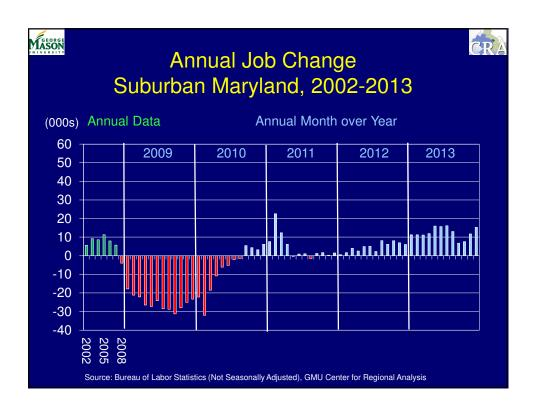


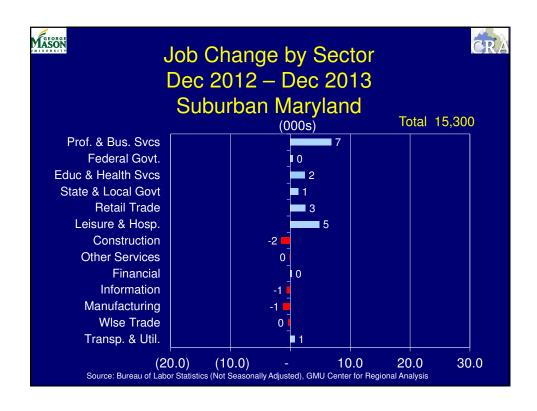


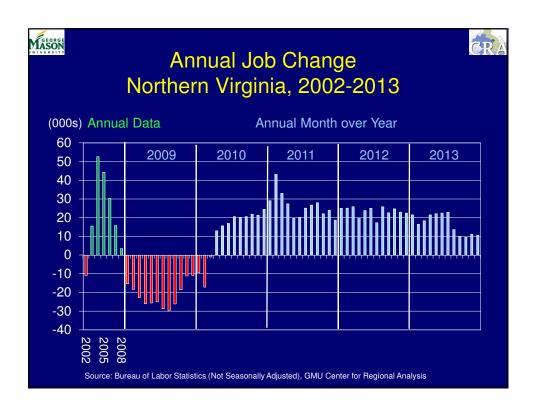


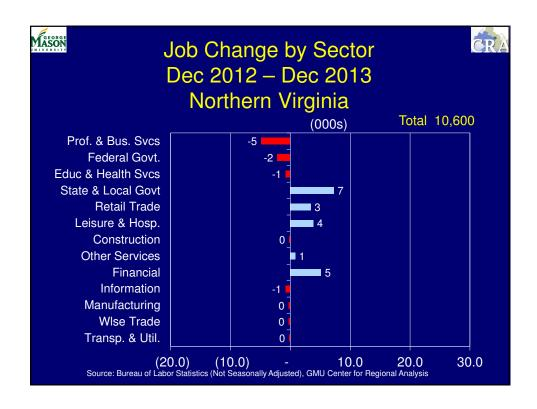


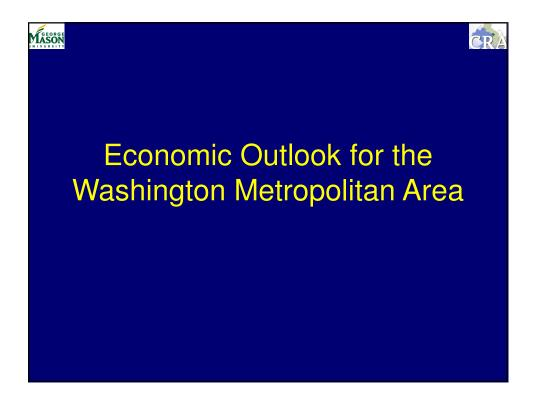


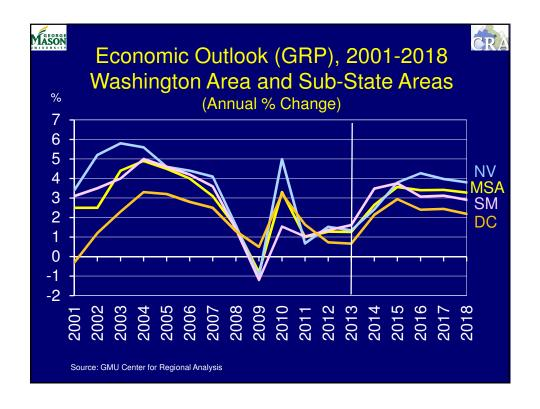








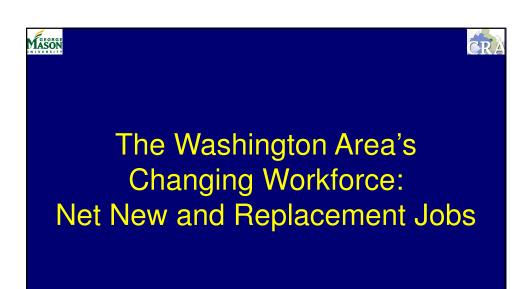







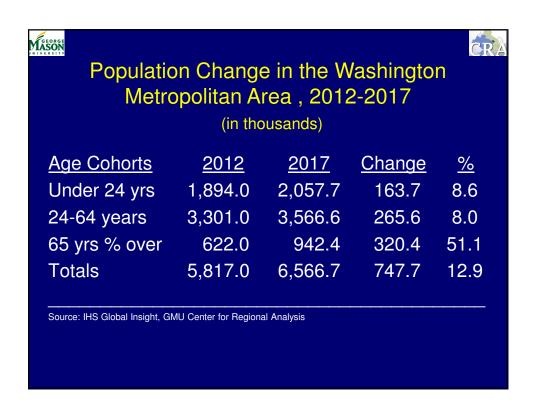
Principal Sources of Job and GRP GRA Growth in the Washington Area, 2013-2018 (in thousands)					
Growth	Job	% of Total	Average Value		
<u>Sectors</u>	<u>Change</u>	Job Change	Added per Job*		
Prof. & Bus. Ser.	144.5	48.8	\$158,211		
Construction	51.9	17.5	\$91,482		
Education/Health	35.2	11.9	\$59,938		
Hospitality Services	27.1	9.1	\$43,036		
State and Local	19.6	6.6	\$60,099		
Retail Trade	13.6	4.6	\$60,981		
Sub-Total	291.9	98.5	\$93,347		
Overall Total	296.4	100.0	\$135,544		
Sources: IHS Global Insight; (* in 2005\$s				

the Washington Area's Other Sectors, 2013-2018 (in thousands)						
	Job	% of Total	Average Value			
	<u>Change</u>	Job Change	Added per Job			
Federal Gov't	- 22.8	- 7.7	\$141,894			
Other Services	2.1	0.7	\$102,734			
Financial Services	- 1.3	- 0.4	\$591,253			
Information Services	6.3	2.1	\$549,993			
Manufacturing	1.5	0.5	\$103,723			
Transportation	9.3	3.1	\$133,796			
Wholesale Trade	7.3	2.5	\$193,924			
Sub-Totals	4.5	1.5	\$220,696			
Overall Total	296.4	100.0	\$135,544			





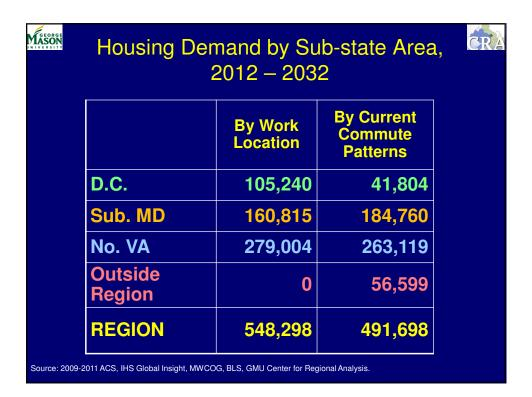
Mason Washington N	/letropolitar	n Area			
Change in All Jobs, 2012 – 2017					
Occupation 2-Digit SOC	Net New	Replacements			
Business & Financial	48,004	56,573			
Sales & Related	35,443	65,728			
Healthcare (All)	32,685	22,380			
Office & Admin Support	28,515	56,573			
Educ., Training & Library	27,129	22,200			
Computer & Mathematical	26,853	22,093			
Personal Care & Service	26,304	19,325			
Food Prep & Serving	24,115	44,496			
Management Occupations	21,860	37,380			
Building & Grounds Maint.	20,254	15,076			
All Others	73,032	115,70 <u>6</u>			
Totals, All Sources: EMSI Total Employment - 2013.2, GMU Center for	364,194 Regional Analysis	477,530			

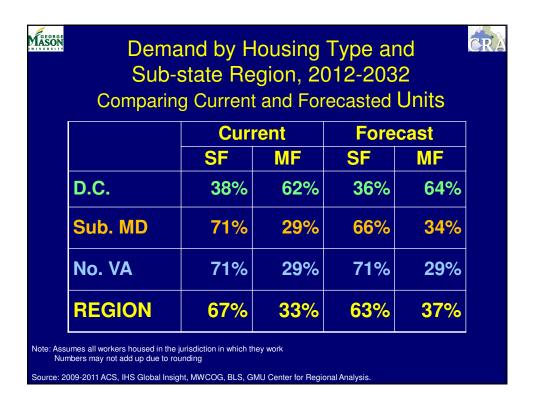


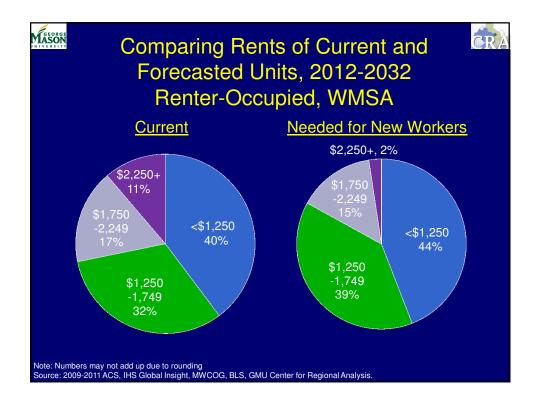


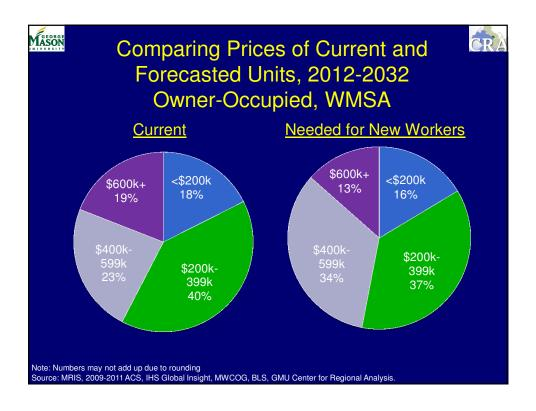


Housing the Region's Future Workforce: Changing Tenure Patterns and Housing Affordability











MASON



- The Washington metropolitan area economy has undergone a significant structural shift as a result of the Great Recession; changing federal spending patterns have extended this structural shift and will shape the economy's future growth potential.
- Federal spending will no longer drive the region's economic growth; but, professional and business services will continue as the major source of growth.
- The region's economy is currently lagging the national growth rate and the rates of its peers.

MASON



- Demand for workers to fill new and replacement jobs will substantially exceed the supply of available workers in every major occupational category.
- In order to sustain a competitive economy, local jurisdictions will need to increase their investments in education and skills training at all levels.
- The next five years will be the a critical development period as the region's public and private investment decisions during this period will determine its competitive position going forward.





- Housing affordability and changing tenure patterns are compounding the area's housing shortage and undermining the region's ability to meet its future workforce requirements.
- There are shortages of housing in all jurisdictions to meet the requirements of the future workforce.

MASON

Key Questions for Discussion



- How can the Washington region diversify its economy and achieve its potential as a global business center?
- Where are the workers needed to fill the region's net new and replacement jobs going to come from and where are they going to live?
- As housing has become the key development constraint to achieving the region's economic growth potential, what can local jurisdictions do to shape their future housing inventory to meet the requirements of their future workforce?





Thank You

And Now Our Panel
Moderated by
Bob Buchanan
from the 2030 Group